JT SIh(B) 435-455W Dual-glass Monocrystalline Solar Module 120 Cells / MBB / Bifacial Mono PERC / 1500V DC / 21.0% Maximum Efficiency













QUALIFICATIONS & CERTIFICATES

- IEC 61215, IEC 61730, IEC 62941
- ISO 9001: Quality Management System
- ISO 14001: Environment Management System
- ISO 45001: Occupational Health and Safety

JETION SOLAR

As a member of CNBM - a Fortune 500 company, Jetion Solar provides various product solutions, global EPC service and financing. Its standard and high-efficiency product offerings are among the most powerful and cost-effective in the industry. Till now, Jetion Solar has cumulatively more than 15 GW module shipment and 1 GW global EPC track records.

KEY FEATURES



Ultra-high power output

MBB mono PERC cell technology, maximum power output 455W Half-cut cell layout, lower Rs loss and thermal coefficients Bifacial cell, additional 5%-30% more yield



Ultra-high reliability

Dual-galss design with POE encapsulant, no PID risk 100% EL double inspection, stringent internal quality control



Excellent low light performance

Excellent low light performance on cloudy days mornings and evenings



Certified to withstand the most challenging environment

2400 Pa wind load • 5400 Pa snow load • 25 mm hail stones at 82 km/h



High system voltage Compatible

Maximum 1500V DC system voltage saves total system cost



High fire class

Fire class C certified, minimize the fire risk of the system

WARRANTY



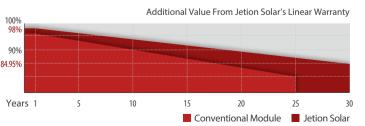
100%

90%

Guaranteed Power

Product Warranty

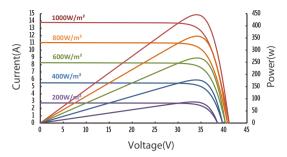


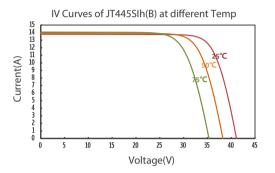




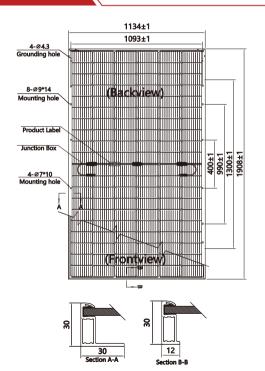
IV CURVES

IV Curves of JT445SIh(B) at different irradiances





DIMENSION



Remarks

ELECTRICAL DATA

TYPE (Tolerance: 0 - +5W)	JT435SIh(B)		JT440SIh(B)		JT445SIh(B)		JT450SIh(B)		JT455SIh(B)	
Test Condition	STC	NMOT								
Maximum Power Pmax (W)	435	324.85	440	328.76	445	332.67	450	336.58	455	341.32
Maximum Power Voltage Vmp (V)	34.0	31.8	34.2	32.0	34.4	32.2	34.6	32.4	34.8	32.6
Maximum Power Current Imp (A)	12.80	10.23	12.87	10.29	12.94	10.35	13.01	10.41	13.08	10.47
Open Circuit Voltage Voc (V)	40.7	38.2	40.9	38.4	41.1	38.6	41.3	38.8	41.5	39.0
Short Circuit Current Isc (A)	13.65	11.00	13.72	11.06	13.79	11.12	13.86	11.18	13.93	11.24
Module Efficiency (%)	20.	.1%	20	.3%	20.	.6%	20.	.8%	21	.0%

STC: Irradiance 1000W/m², Cell Temperature 25°C, Air Mass AM1.5 NMOT: Irradiance at 800W/m², Ambient Temperature 20°C, Wind Speed 1m/s Measuring tolerance: ±3%

REAR SIDE POWER GAIN (JT450SIh(B))

Power Gain	5%	10%	15%	20%	25%	30%
Maximum Power - Pmax (W)	473	495	518	540	563	585
Maximum Power Voltage -Vmp (V)	34.6	34.6	34.6	34.7	34.7	34.7
Maximum Power Current -Imp (A)	13.67	14.31	14.97	15.56	16.23	16.86
Open Circuit Voltage -Voc (V)	41.3	41.3	41.3	41.4	41.4	41.4
Short Circuit Current -lsc (A)	14.52	15.16	15.82	16.41	17.08	17.71

TEMPERATURE RATINGS

Temperature Coefficient of Isc (alsc)	+0.048%/°C
Temperature Coefficient of Voc (βVoc)	-0.27%/°C
Temperature Coefficient of Pmax (γPmp)	-0.35%/°C
Normal Module Operating Temperature (NMOT)	41°C±3°C

OPERATING PARAMETERS

Maximum System Voltage	1500V/DC(IEC)
Operating Temperature	-40°C-+85°C
Maximum Series Fuse	25A
Maximum Test Load, Push/Pull	5400Pa/2400Pa
Conductivity at Ground	≤ 0.1Ω
Safety Class	II
Resistance	≥100MΩ
Voc and Isc Tolerance	±2%/±3%
Bifaciality	70±5%

MECHANICAL DATA

Solar Cell Type	Mono 91×182 mm(3.6×7.2 inches)
Number of Cells	120 [2 x (10 x 6)]
Module Dimensions	1908×1134×30 mm(75.1×44.6×1.2 inches)
Weight	28.5 kg(62.8 lb)
Front Cover	High transmission, AR coated tempered glass, 2.0mm
Back Cover	High transmission, Tempered, White Grid Glass/AR coating(optional), 2.0mm
Frame	Silver, anodized aluminium alloy
J-Box	≥IP68
Cable	4.0 mm² solar cable, 300 mm(11.8 inches)
Number of diodes	3

PACKAGING CONFIGURATION

Module per pallet	35 pieces
Module per 40'HQ container	24 pallets, 840 pieces

^{*}Installation instruction must be followed. See the installation manual or contact our technical service department for further information on approved installation.

*The specification and key features described in this datasheet may deviate slightly and are not guaranteed. Due to ongoing innovation, R&D enhancement, Jetion Solar (China) Co., Ltd. reserves the right to make any adjustment to the information described herein at any time without notice. Please always obtain the most recent version of the datasheet which shall be duly incorporated into the binding contract made by the parties governing all transactions related to the purchase and sale of the products described herein.

Jetion Solar_REV_2023_02_EN



